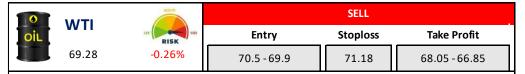
## **PMEX UPDATE**





The scrip has 4-hourly 50MA resistance at 72.33. The 4-hourly RSI is over-sold and resides at 27.

Malta.	GOLD			BUY	
1DS 859.9	GOLD	RISK	Entry	Stoploss	Take Profit 1987 - 1996
*****	1,976.90	0.04%	1966 - 1972	1,960.5	1987 - 1996

The scrip has broken out its 4-hourly 50MA resistance at 1966 and trading above it. 50DMA resistance resides at 1996 while RSI stands at 42.

DREDIT	PLATINU	INA INA		SELL	
PLATINUM	PLATINO	RISK	Entry	Stoploss	oploss Take Profit
690000 690000	1,019.5	-0.65%	1035 - 1026	1,042.69	1005 - 989


It has 4-hourly 50MA resistance at 1046 while 200DMA support resides at 989. RSI stands at 38.

COPPER	Million	SELL				
COPPER	RISK	Entry         Stoploss           3.68 - 3.65         3.70	Take Profit			
3.64	-0.62%	3.68 - 3.65	3.70	3.58 - 3.53		

Copper Futures has 4-hourly 50MA resistance near 3.65. RSI stands at 38.

DOW	MERICA		SELL	
DOW	RISK	Entry	Stoploss	Take Profit
 32,994	-0.29%	33148 - 33058	33,198	32836 - 32635

The scrip has 4-hourly 50MA resistance at 33148 while 200DMA support is at 32836. Breaking it would further drag it down. RSI stands at 42.



The scrip has 4-hourly 50MA resistance at 76.39. The RSI resides at 39.

1	GAS	NEDUM		SELL	
	GAS	RISK	Entry	Stoploss	
	2.31	-0.17%	2.41 - 2.32	2.46	2.24 - 2.14

The scrip has broken down its 4-hourly 200MA support at 2.32 and trading below it. 50DMA support resides at 2.24 while RSI stands at 49.

(ASSA)	SILVER	MITTER		SELL	
BESTINE	SILVER	RISK	Entry	Stoploss	Take Profit
1 OUNCE	23.27	0.12%	23.65 - 23.44	23.85	23.04 - 22.7

The scrip has 4-hourly 50MA resistance at 23.44 while RSI resides above 38.

$\bigcirc$	COTTON	013110		SELL	
(%)	COTTON	RISK	Entry	Stoploss	Take Profit
\$	83.76	-0.56%	84.85 - 84.13	85.34	82.23 - 81.42

The scrip has 4-hourly 50MA resistance at 83.14 while 4-hourly 200MA support is at 82.23. 50DMA support is at 81.42. The RSI stands at 54.


S&P 500	MT3100	SELL				
3QP 300	RISK	Entry	Stoploss	Take Profit		
 4,205	-0.23%	4220 - 4210	4,230	4191 - 4171		

The index has 4-hourly 50MA support at 4191. Breaking it would further drag it down. The 50DMA support resides at 4138. RSI stands near 56.

<sup>\*</sup> The risk meter is the graphical representation of the probability of the success of the trading signal.

## PMEX UPDATE





TIOUTTY SOIVIA SUPPORT IS a	EUR-USD SELL			
FUR UCD	MILLIA		SELL	
EUR-USD	RISK	Entry	Stoploss	Take Profit
1.0697	-0.35%	1.075 - 1.072	1.0778	1.066 - 1.062

The scrip has 4-hourly 50MA resistance at 1.075 while RSI stands at 33.

The scrip has 4-hourly at 139.27. Breaking it would further drag it down. RSI stands near 64.

GBP-USD		SELL				
GDP-03D	RISK	Entry	Stoploss	Take Profit		
1.2391	-0.19%	1.244 - 1.24	1.2477	1.234 - 1.23		

The scrip has 50MA resistance at 1.244. RSI stands above 45.

## **Major Headlines**

### Oil falls as weak China data offsets US debt ceiling progress

Oil prices extended losses early on Wednesday as worries of U.S. stock futures were trading within a tight range during slowing demand from top oil importer China after the release of weaker-than-expected economic data outweighed some positive progress on the U.S. debt ceiling bill. Brent crude slipped 26 cents to \$69.20 a barrel, with earlier gains see more.

Gold at 2-week high on tensions over tentative U.S. debt deal Don't count out the gold bull yet. After a persistent slide since downbeat yields and BoJ Governor Ueda's inflation woes "It won't take a lot to disrupt this debt deal as optimism remains that Congress won't mess with putting the see more...

### Dow futures tick lower, HP Inc down 4.1% after earnings

Tuesday's evening trade, as market participants weighed the likelihood of U.S. Congress passing a debt deal ahead of a vote on the legislation as early as Wednesday. By 7:00pm ET futures for August delivery fell 28 cents to \$73.43 a barrel by (11:00pm GMT) Dow Jones Futures were 0.1% lower while S&P extended deals, HP Inc. (NYSE:HPQ) fell 4.1% after see more...

# USD/JPY struggles above 139.50 amid cautious markets,

on New York's Comex hit two-week highs Tuesday amid fresh sentiment, as well as hesitates to justify the Bank of Japan tensions over whether the U.S. debt ceiling deal between the (BoJ) Governor Kazuo Ueda's comments, amid an pausing the two-day losing streak from the highest see more...

## EUR/USD extends losses below 1.0700 amid upbeat USD Index, US NFP and Eurozone Inflation eyed

The EUR/USD pair has delivered a vertical fall and has slipped below the round-level support of 1.0700 in the Asian session. The major currency pair has witnessed immense selling pressure as the US Dollar Index (DXY) has shown a firmer 0250 GMT, while U.S. West Texas Intermediate crude (WTI) 500 Futures and Nasdaq 100 Futures remained flat. In upside after overstepping the crucial resistance of 104.20. S&P500 futures have posted decent losses in Asia after see more...

## GBP/USD returns above 1.2400 as USD Index retreats ahead of US Employment/Fed's Beige Book

mid-May, bullion traded on the spot market and gold futures USD/JPY struggles to portray the market's slightly downbeat The GBP/USD pair has rebounded above the round-level resistance of 1.2400 after a steep correction in the early Tokyo session. The Cable has climbed back above 1.2400 as the US White House and rival Republicans will get through Congress. unimpressive Wednesday morning in Europe. That said, the Dollar Index (DXY) has retreated from 104.20. S&P500 futures Yen pair treads water around 139.75 by the press time while are showing minor losses in early Asia after a choppy Tuesday, portraying a caution in the overall market mood. US see more...

SELL **USD-JPY** Entry Stoploss Take Profit 139.82 0.01% 140.5 - 140 140.97 139.27 - 138.6

<sup>\*</sup> The risk meter is the graphical representation of the probability of the success of the trading signal.

# **ECONOMIC CALENDAR**



Event	Dates	Time	Currency	Importance	Actual	Forecast	Previous
CB Consumer Confidence (May)	30-May-23	7:00 PM	USD	High Volatility	102.3	99.0	103.7
Manufacturing PMI (May)	31-May-23	6:30 AM	CNY	High Volatility	48.8	51.4	49.2
ECB President Lagarde Speaks	31-May-23	5:30 PM	EUR	High Volatility			
JOLTs Job Openings (Apr)	31-May-23	7:00 PM	USD	High Volatility		9.775M	9.590M
Caixin Manufacturing PMI (May)	01-Jun-23	6:45 AM	CNY	High Volatility		50.3	49.5
Manufacturing PMI (May)	01-Jun-23	1:30 PM	GBP	High Volatility		46.9	46.9
CPI (YoY) (May)	01-Jun-23	2:00 PM	EUR	High Volatility		7.0%	7.0%
ECB President Lagarde Speaks	01-Jun-23	2:30 PM	EUR	High Volatility			
ECB Publishes Account of Monetary Policy Meeting	01-Jun-23	4:30 PM	EUR	High Volatility			
ADP Nonfarm Employment Change (May)	01-Jun-23	5:15 PM	USD	High Volatility		170K	296K
Initial Jobless Claims	01-Jun-23	5:30 PM	USD	High Volatility		235K	229K
ISM Manufacturing PMI (May)	01-Jun-23	7:00 PM	USD	High Volatility		47.0	47.1
Crude Oil Inventories	01-Jun-23	8:00 PM	USD	High Volatility		-1.101M	-12.456M
Average Hourly Earnings (MoM) (May)	02-Jun-23	5:30 PM	USD	High Volatility		0.4%	0.5%
Nonfarm Payrolls (May)	02-Jun-23	5:30 PM	USD	High Volatility		180K	253K
Unemployment Rate (May)	02-Jun-23	5:30 PM	USD	High Volatility		3.5%	3.4%

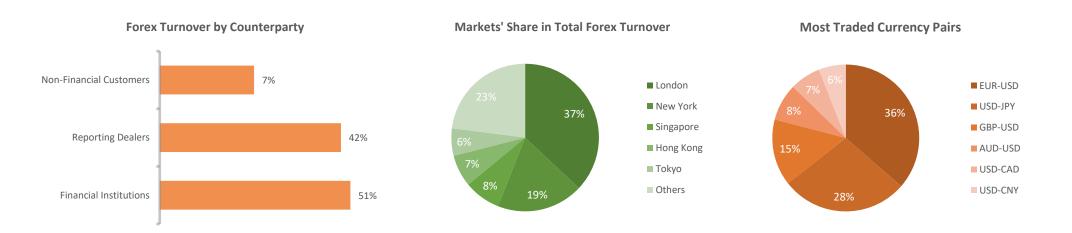
Source: Investing.com

## **FOREX MARKETS' STATISTICS**





Note: This chart shows the normal forex trading times of all the major forex trading centers across the globe in Pakistan Standard Time.



Sources: ACPL Research, Forexmarkethours, Dailyfx, Ig

## **DISCLAIMER**

This report has been prepared by Abbasi and Company (Private) Limited and is provided for information purposes only. Abbasi and Company (Private) Limited (ACPL) is engaged in brokerage business of commodities futures in Pakistan and to provide the trading/ execution facility on Pakistan Mercantile Exchange (PMEX). There is risk of loss in trading in derivatives (futures). The author, directors and other employees of Abbasi and Company (Private) Limited and its affiliates cannot be held responsible for any loss in trading. Futures; futures on margin carries a high level of risk and may not be suitable for all investors. The high degree of leverage can work against the investor/ traders. Before deciding to invest in Commodity derivatives, you should carefully consider your investment objectives, level of experience, and risk appetite. The possibility exists that you could sustain a loss of some or all of your initial investment and therefore you should not invest money that you cannot afford to lose. You should be aware of all the risks associated with futures trading in commodities and other financial products. We take no responsibility for any loss made in investment on any instruments through us. In any event Abbasi and Company (Private) Limited, its affiliates, agents will not be liable to anyone for any loss made or action taken for investment/ trading. Abbasi and Company (Private) Limited, its affiliates, directors and employees cannot be held responsible for any loss in trading due to any problem in connectivity; failure of system; technical problem in the software or any other reason whatever.

All the reports/ recommendations/ trading calls/ opinions are advisory in nature and contains the opinions of the author, which are not to be construed as investment advices. The author, directors and other employees of Abbasi and Company (Private) Limited and its affiliates cannot be held responsible for the accuracy of the information presented herein or for the results of the positions taken based on the opinion

Derivatives trading involve substantial risk. The valuation of the underlying may fluctuate, and as a result, clients may lose their entire original investment. In no event should the content of this research report be construed as an express or an implied promise, guarantee or implication by, or from, Abbasi and Company (Private) Limited that you will profit or that losses can, or will be, limited in any manner whatsoever. Past results are no indication of future performance. The information provided in this report is intended solely for informative purposes and is obtained from sources believed to be reliable. Information is in no way guaranteed. No guarantee of any kind is implied or possible where projections of future conditions are attempted. Investments in securities market are subject to market risks, read all the related documents carefully before investing.

All rights reserved by Abbasi and Company (Private) Limited. This report or any portion hereof may not be reproduced, distributed, or published by any person for any purpose whatsoever. Nor can it be sent to a third party without prior consent of Abbasi and Company (Private) Limited. Action could be taken for unauthorized reproduction, distribution, or publication.

The research analyst, primarily involved in the preparation of this report, certifies that (1) the views expressed in this report accurately reflect his/her personal views about the subject commodity/index /currency pair and (2) no part of his/her compensation was, is or will be directly or indirectly related to the specific recommendations or views expressed in this report.

### DISCLOSURE

Following exchange rates are used to convert investment and profit values:

- USD/PKR: 285.4
- JPY/PKR: 2.03

To arrive at our Target Price, Abbasi & Company (Private) Limited uses following methods:

- Technical Analysis
- Fundamental Analysis

Furthermore, profit and returns are inclusive of all expenses including PMEX Fee, ACPL Fee & Sales Tax

#### RESEARCH DISSEMINATION POLICY

Abbasi & Company (Private) Limited endeavors to make all reasonable efforts to disseminate research to all eligible clients in a timely manner through either physical or electronic distribution such as email, fax mail etc. Nevertheless, all clients may not receive the material at the same time.

### PREPARED BY

Muhammad Salman Phone: (+92) 42 38302028 Ext: 116

EXI: 110

Email: salman@abbasiandcompany.com

### RESEARCH DEPARTMENT

6 - Shadman, Lahore Phone: (+92) 42 38302028; Ext: 116, 117 Email: research@abbasiandcompany.com web: www.abbasiandcompany.com

### **HEAD OFFICE**

6 - Shadman, Lahore Phone: (+92) 42 38302028 Email: support@abbasiandcompany.com web: www.abbasiandcompany.com